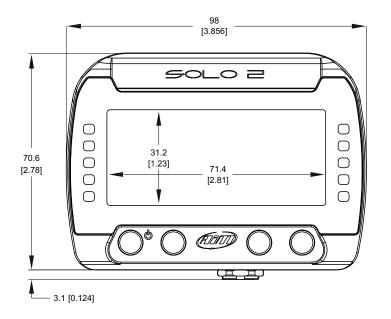
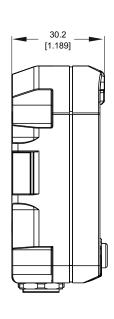


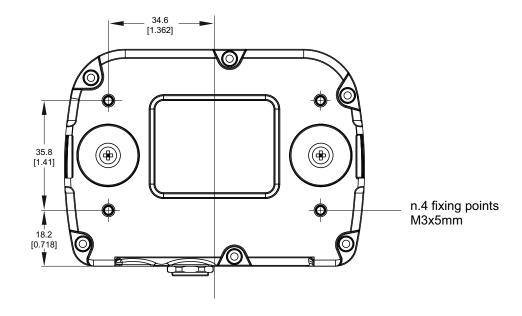
GPS laptimer/Dash logger

Solo 2







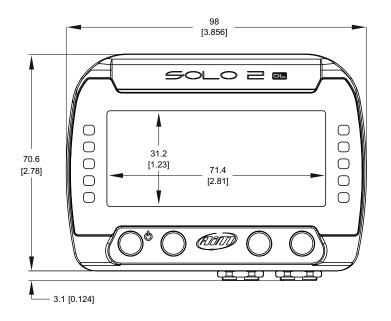


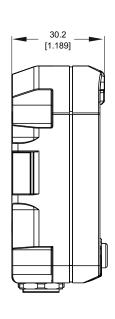


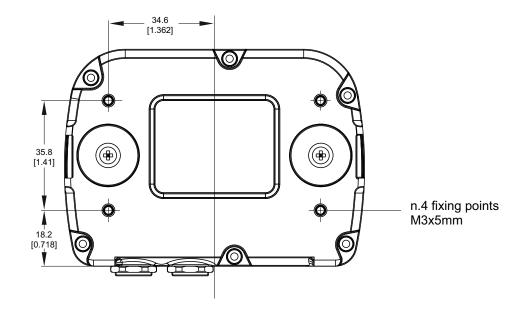
GPS laptimer/Dash logger

Solo 2 DL











GPS laptimer/Dash logger

Technical specifications

Solo 2Solo 2 DLDisplayGraphicalGraphicalDisplay resolution238x99 pixels238x99 pixelsDisplay pagesUp to 5 freely configurableUp to 8 freely configurableBacklight7 configurable RGB colors7 configurable RGB colors

Shift lights/alarm LEDs10 configurable RGB LEDs10 configurable RGB LEDs

Integrated track database Yes Yes

Inertial platformInternal 3 axis ±5G accelerometerInternal 3 axis ±5G accelerometer+ 3 axis gyro + 3 axis magnetometer+ 3 axis gyro + 3 axis magnetometer

 WiFi connection
 Yes
 Yes

 GPS
 10 Hz
 10 Hz

ECU connection -- CAN, RS232 or K-Line to 1,000+

industry leading ECUs

External power 12 V 12 V

Connectors 1socket (binder) 712, 5-pins 1socket (binder) 712, 5-pins

1socket (binder) 712, 8-pins

Memory 4 Gb 4 Gb

Battery type Rechargeable lithium Rechargeable lithium

Pushbuttons Metallic Metallic

Dimensions 98.0 x 73.7 x 30.2 mm 98.0 x 73.7 x 30.2 mm

Weight 240 g, battery included 240 g, battery included

Waterproof IP67 IP67



GPS laptimer/Dash logger

Solo 2 part numbers

X47SOLO2001A0Solo 2 with AUS adapterX47SOLO2001G0Solo 2 with UK adapterX47SOLO2001U0Solo 2 with USA adapterX47SOLO2001E0Solo 2 with EU adapter

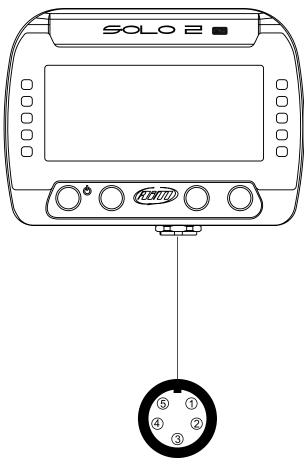
Solo 2 DL part numbers

X47SOLO2DL01A0	Kit including Solo 2 DL with CAN/K-Line/Ext. power (terminated with OBDII connector) cable + battery charger with AUS adapter
X47SOLO2DL01G0	Kit including Solo 2 DL with CAN/K-Line/Ext. power (terminated with OBDII connector) cable + battery charger with UK adapter
X47SOLO2DL01U0	Kit including Solo 2 DL with CAN/K-Line/Ext. power (terminated with OBDII connector) cable + battery charger with USA adapter
X47SOLO2DL01E0	Kit including Solo 2 DL with CAN/K-Line/Ext. power (terminated with OBDII connector) cable + battery charger with EU adapter
X47SOLO2DL02A0	Kit including Solo 2 DL with RS232/CAN/Ext. power cable + battery charger with AUS adapter
X47SOLO2DL02G0	Kit including Solo 2 DL with RS232/CAN/Ext. power cable + battery charger with UK adapter
X47SOLO2DL02G0 X47SOLO2DL02U0	Kit including Solo 2 DL with RS232/CAN/Ext. power cable + battery charger with UK adapter Kit including Solo 2 DL with RS232/CAN/Ext. power cable + battery charger with USA adapter
X47SOLO2DL02U0	Kit including Solo 2 DL with RS232/CAN/Ext. power cable + battery charger with USA adapter Kit including Solo 2 DL with RS232/CAN/Ext. power cable + battery charger with EU adapter
X47SOLO2DL02U0 X47SOLO2DL02E0	Kit including Solo 2 DL with RS232/CAN/Ext. power cable + battery charger with USA adapter
X47SOLO2DL02U0 X47SOLO2DL02E0 X47SOLO2DL03A0	Kit including Solo 2 DL with RS232/CAN/Ext. power cable + battery charger with USA adapter Kit including Solo 2 DL with RS232/CAN/Ext. power cable + battery charger with EU adapter Kit including Solo 2 DL with RPM/Ext. power cable + battery charger with AUS adapter



GPS laptimer/Dash logger

Solo 2 pinout



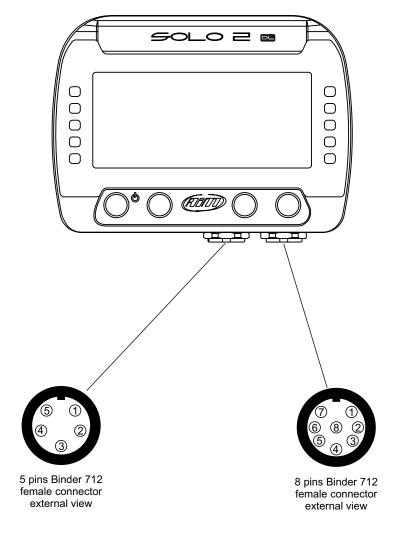
5 pins Binder 712 female connector external view

EXP connector	
1 2	nc GND
3	nc
4 5	nc +Vh ext
	1 AD GYI



GPS laptimer/Dash logger

Solo 2 DL pinout



EXP connector		
1	CAN High	
2	GND	
3	+Vb out	
4	CAN Low	
5	+Vb ext	

ECU connector		
1	CAN ECU+	
2	CAN ECU-	
3	+Vb ext	
4	ECU RS232TX	
5	ECU RS232RX	
6	K-Line	
7	GND	
8	RPM	